### Kansas City & Missouri Trade Analysis May 20, 2025

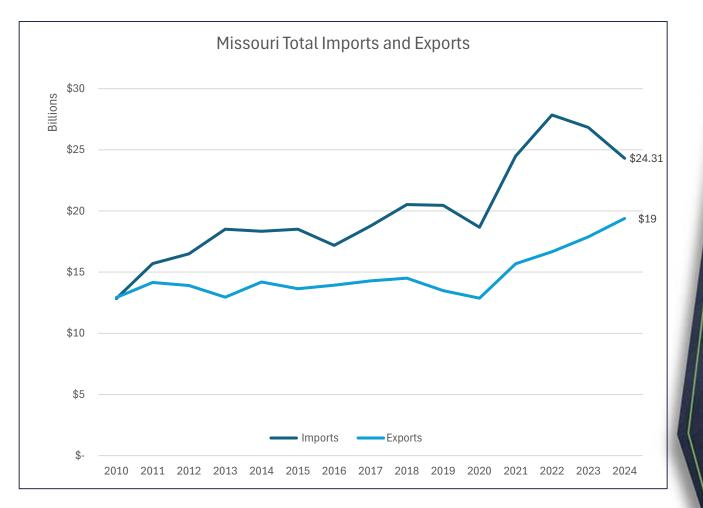


Missouri Department of **Economic Development** 

# Missouri's International Trade:

#### **Total Imports and Exports**

- Missouri imported over \$24 billion in goods in 2024.
- Missouri exports totaled \$19 billion.

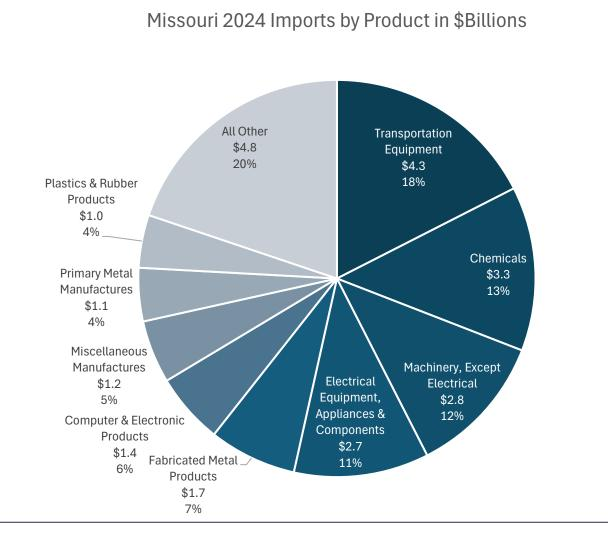




### Missouri's International Trade: Imports by Product

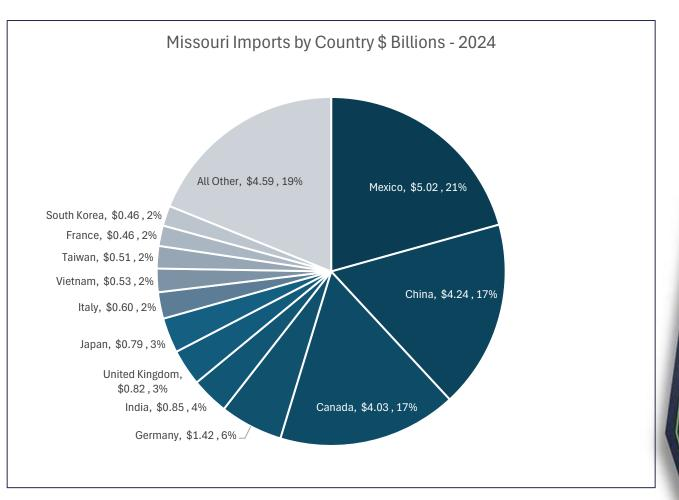
- Transportation equipment (which includes vehicles and vehicle parts used in Missouri auto industry) is the largest importing sector (18% or \$4.3 Billion).
- Transportation equipment along with chemicals, machinery (excluding electrical) and electrical equipment account for over half of Missouri's imports.
- Note that pharmaceuticals are a part of the chemicals sector and are currently exempted from the new tariffs.

Missouri Department of Economic Development



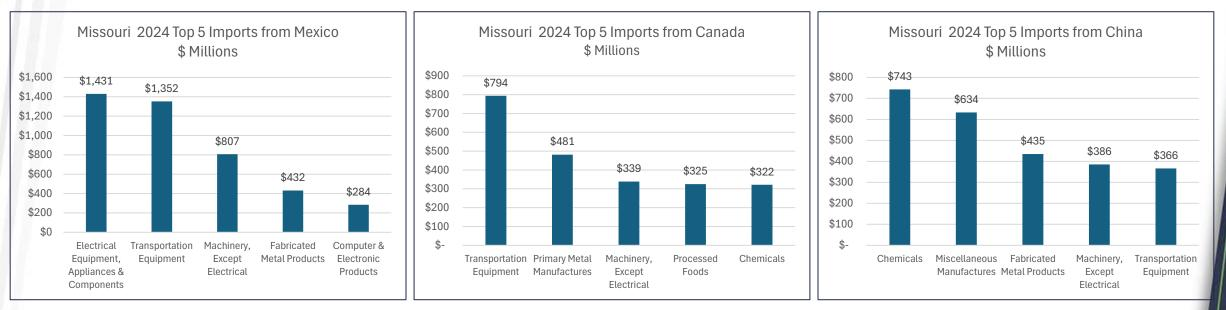
### **Missouri's International Trade:** Imports by Country

 Mexico, Canada and China alone accounted for over 50% of Missouri's imports in 2024.





#### Top Imported Items by Missouri's 3 Top Importing Countries

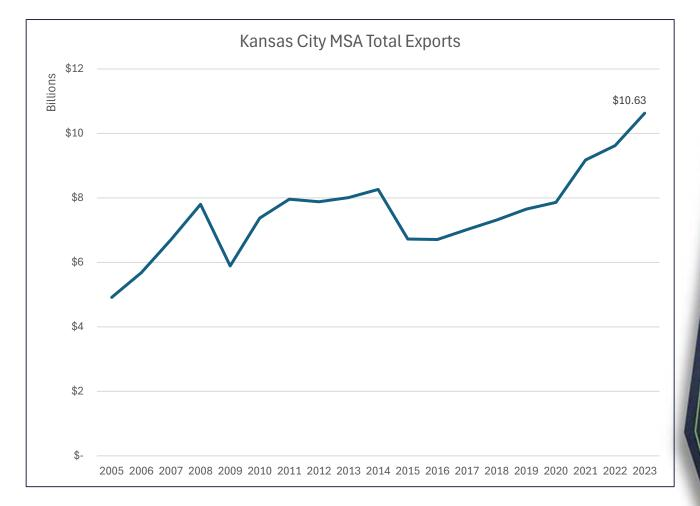


- Transportation equipment (again, this includes parts used in assembly) is a top 5 imported item from Missouri's top 3 importing partners.
- Items like fabricated metal products and primary metal are often inputs used in manufacturing. Tariffs on these goods could raise costs even if the final manufacturer is in the U.S.



## Kansas City MSA Exports Trend

- International exports from the Kansas City MSA reached \$10.6 billion in 2023.
- This is a 58% increase since 2016.

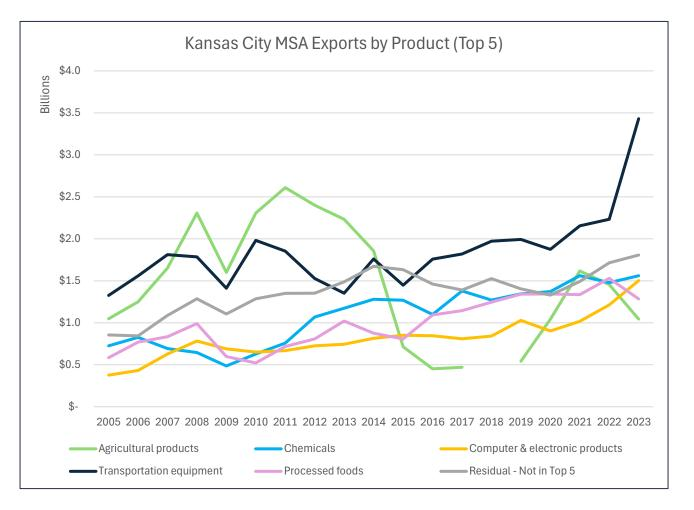




Source: International Trade Administration

## What Kansas City Exports

- Transportation equipment has been Kansas City's largest exporting category.
- In 2023, transportation equipment exports surged to nearly \$3.5 billion.

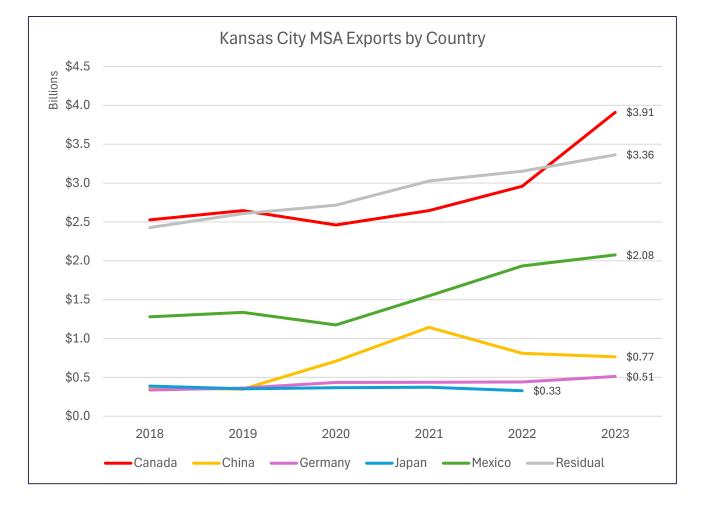




Source: International Trade Administration

## Where Kansas City Business Export To

- Canada is the largest destination for exported goods from the Kansas City MSA (\$3.9 billion in 2023).
- Mexico is second at just over \$2 billion.



#### Missouri Department of Economic Development

Source: International Trade Administration

## Key Takeaways

- At the state level, Missouri imported over \$24B in goods in 2024. These could be final, consumer goods, but could also be inputs for Missouri manufacturers.
- It is likely that these importing businesses are going to be impacted most.
- International trade (exports) is growing part of the Kansas City Area's economy.
- Transportation equipment, chemicals and computer/electronic products are our largest exported products.



#### Missouri's International Trade and Investment Office

https://ded.mo.gov/international-trade

International Trade &Investmen × +		- 0 ×
← → C °=6 ded.mo.gov/international-trade		☆ Ď [ā] @ :
Missouri Department of Economic Development	Search Q	=
	Why Export   Financing   Services   Trade Events   Resources	



Jeff Pinkerton Director of Economic Research jeff.pinkerton@ded.mo.gov

