

REVISED PRELIMINARY UR DEVELOPMENT PLANS

CITY OF KANSAS CITY, JACKSON COUNTY, MISSOURI

MIDTOWN PLAZA

3400 WASHINGTON STREET KANSAS CITY, MISSOURI 64111

MGE CAPITAL, LLC Mr. Joseph Kashani **BEVERLY HILLS, CALIFORNIA 90211** josephkashani@kartelcapital.com

RENAISSANCE INFRASTRUCTURE CONSULTING Dustin Burton, PE 8653 PENROSE LANE LENEXA, KANSAS 66219

B+A ARCHITECTURE

INDEX

CIVIL:


RE: CIVIL DRAWINGS

PHASE I - 8 STORY BUILDING

PHASE II - MIXED USE BUILDING

PHASE III&IV - APARTMENT COMPLEX






SCALE: 1/8" = 1'-0"

PROPOSED ELEVATION KEYNOTES


- (01) EXISTING PRECAST CONCRETE WALL PANEL
- (02) NEW 3-LAYER STUCCO OVER METAL STUD EXTERIOR WALLS, INSTALLED PER MFC., PAINTED
- 03 PREFABRICATED ALUMINUM RAILING, COLOR SELECTED PER OWNER
- (04) REUSE EXISTING WINDOWS/DOORS BY WATER PROOFING & GLAZING

ELEVATION STUCCO WALL PAINT COLORS LEGEND





BLUE-PIEDRE GRANDE GLANDE DB LIGHT BASE-MK INTL.





3028L-LONE

SW 6508-SECURE BANK-PIEDRE GRAND STAR-PIEDRE DARK BASE-MK INTL. GRANDE-LIGHT BASE-MK INTL.

ARCHITECT B+A ARCHITECTURE 600 BROADWAY BLVD, SUITE 290 KANSAS CITY, MO 64105 PH: 816-753-6100

CIVIL ENGINEER RENAISSANCE INFRASTRUCTURE CONSULTING 8653 PENROSE LANE LENEXA, KANSAS 66219 PH: 913-317-9500

TOWN PL/ WASHINGTON STR S CITY, MISSOURI

SSUED:	AUGUST 21, 2015	_
10.	REVISION	DATE
1.	REVISION #1	04.22.2022

DESIGNED BY HD/TT/LH DRAWN BY LH CHECKED BY HD/TT

THIS DRAWING IS THE PROPERTY OF B+A ARCHITECTURE AND IS NOT TO BE REPRODUCED OR COPIED IN WHOLE OR IN PART. IT IS ONLY TO BE USED FOR THE PROJECT AND SITE SPECIFICALLY IDENTIFIED HEREIN AND IS NOT TO BE USED ON ANY OTHER PROJECT. SCALES AS STATED HEREON ARE VALID ON THE ORIGINAL DRAWING ONLY. CONTRACTOR SHALL CAREFULLY REVIEW ALL DIMENSIONS AND CONDITIONS SHOWN HEREON AND AT ONCE REPORT TO THE ARCHITECT ANY ERROR INCONSISTENCY OR OMISSION DISCOVERED.

ELEVATION





ARCHITECT
B+A ARCHITECTURE
600 BROADWAY BLVD, SUITE 290
KANSAS CITY, MO 64105
PH: 816-753-6100

CIVIL ENGINEER
RENAISSANCE
INFRASTRUCTURE
CONSULTING
8653 PENROSE LANE
LENEXA, KANSAS 66219
PH: 913-317-9500

MIDTOWN PLAZA 3400 WASHINGTON STREET KANSAS CITY, MISSOURI 64111

ISSUED:	AUGUST 21, 2015	
NO.	REVISION	DATE
01.	REVISION #1	04.22.202
	<u> </u>	

DESIGNED BY HD/TT /LH
DRAWN BY LH
CHECKED BY HD/TT

THIS DRAWING IS THE PROPERTY OF B+A ARCHITECTURE AND IS NOT TO BE REPRODUCED OR COPIED IN WHOLE OR IN PART. IT IS ONLY TO BE USED FOR THE PROJECT AND SITE SPECIFICALLY IDENTIFIED HEREIN AND IS NOT TO BE USED ON ANY OTHER PROJECT.

SCALES AS STATED HEREON ARE VALID ON THE ORIGINAL DRAWING ONLY. CONTRACTOR SHALL CAREFULLY REVIEW ALL DIMENSIONS AND CONDITIONS SHOWN HEREON AND AT ONCE REPORT TO THE ARCHITECT ANY ERROR INCONSISTENCY OR OMISSION DISCOVERED.

ELEVATION A NO.

1 WEST ELEVATION
SCALE: 1/8" = 1'-0"

PROPOSED ELEVATION KEYNOTES

(01) EXISTING PRECAST CONCRETE WALL PANEL

02 NEW 3-LAYER STUCCO OVER METAL STUD EXTERIOR WALLS, INSTALLED PER MFC., PAINTED

03 PREFABRICATED ALUMINUM RAILING, COLOR SELECTED PER OWNER

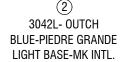
04 REUSE EXISTING WINDOWS/DOORS BY WATER PROOFING & GLAZING

ELEVATION STUCCO WALL PAINT COLORS LEGEND



GLANDE DB











BASE-MK INTL.



ARCHITECT B+A ARCHITECTURE 600 BROADWAY BLVD, SUITE 290 KANSAS CITY, MO 64105 PH: 816-753-6100

CIVIL ENGINEER RENAISSANCE INFRASTRUCTURE CONSULTING 8653 PENROSE LANE LENEXA, KANSAS 66219 PH: 913-317-9500

FOWN PLA WASHINGTON STE S CITY, MISSOURI

ISSUED: AUGUST 21, 2015 REVISION DATE REVISION #1 04.22.2022

DESIGNED BY HD/TT/LH DRAWN BY LH CHECKED BY HD/TT

This drawing is the property of B+A architecture and is not to be reproduced or copied in whole or in Part. It is only to be used for the project and site specifically identified herein and is not to be used on SCALES AS STATED HEREON ARE VALID ON THE ORIGINAL DRAWING ONLY. CONTRACTOR SHALL CAREFULLY REVIEW ALL DIMENSIONS AND CONDITIONS SHOWN HEREON AND AT ONCE REPORT TO THE ARCHITECT ANY ERROR INCONSISTENCY OR OMISSION DISCOVERED.

ELEVATION

SCALE: 1/8" = 1'-0"



- (01) EXISTING PRECAST CONCRETE WALL PANEL
- O2 NEW 3-LAYER STUCCO OVER METAL STUD EXTERIOR WALLS, INSTALLED PER MFC., PAINTED
- 03 PREFABRICATED ALUMINUM RAILING, COLOR SELECTED PER OWNER
- (04) REUSE EXISTING WINDOWS/DOORS BY WATER PROOFING & GLAZING

ELEVATION STUCCO WALL PAINT COLORS LEGEND













SW 6508-SECURE BANK-PIEDRE GRAND DARK BASE-MK INTL.



3028L-LONE STAR-PIEDRE GRANDE-LIGHT BASE-MK INTL.



TOWN PL WASHINGTON ST S CITY, MISSOUR

ARCHITECT

B+A ARCHITECTURE 600 BROADWAY BLVD, SUITE 290

KANSAS CITY, MO 64105 PH: 816-753-6100

CIVIL ENGINEER

RENAISSANCE

INFRASTRUCTURE CONSULTING 8653 PENROSE LANE LENEXA, KANSAS 66219 PH: 913-317-9500

ISSUED: AUGUST 21, 2015 REVISION DATE REVISION #1 04.22.2022

DESIGNED BY HD/TT /LH DRAWN BY LH

CHECKED BY HD/TT THIS DRAWING IS THE PROPERTY OF B+A ARCHITECTURE AND IS NOT TO BE REPRODUCED OR COPIED IN WHOLE OR IN PART. IT IS ONLY TO BE USED FOR THE PROJECT AND SITE SPECIFICALLY IDENTIFIED HEREIN AND IS NOT TO BE USED ON ANY OTHER PROJECT.

SCALES AS STATED HEREON ARE VALID ON THE ORIGINAL DRAWING ONLY. CONTRACTOR SHALL CAREFULLY REVIEW ALL DIMENSIONS AND CONDITIONS SHOWN HEREON AND AT ONCE REPORT TO THE ARCHITECT ANY ERROR INCONSISTENCY OR OMISSION DISCOVERED.

ELEVATION

ARCHITECT

PH: 816-753-6100

CIVIL ENGINEER

RENAISSANCE INFRASTRUCTURE CONSULTING

8653 PENROSE LANE LENEXA, KANSAS 66219 PH: 913-317-9500

ELEVATION NOTES

2 TEMPERED GLASS RAILING WITH METAL CAP

3 METAL FABRIC PER SPECIFICATIONS

4 CAST STONE CAP AT PILASTERS

5 ALUMINUM GLASS STOREFRONT

TENSION WIRE FENCE

10 ILLUMINATED STORE SIGN

3

FIBER REINFORCED CONCRETE PANELS; WALL TEXTURE AND COLOR PER SPECIFICATIONS

4G CO-EXTRUDED ALUMINUM AND WOOD PLASTIC COMPOSITE; SPACED EQUALLY; COLOR PER SPECTIFICATIONS

8 PRE-FABRICATED SHEET METAL CANOPY PER SPECIFICATIONS

ROOF ACCESS HATCH WITH 42" GUARD PER IBC 1009.16.2

HIGH DENSITY EPS FOAM WITH REINFORCED CEMENT COATING AT CORNICES AND TRIMS; COLOR AND TEXTURE PER SPECIFICATIONS

B+A ARCHITECTURE 100 W 31ST STREET, SUITE 100 KANSAS CITY, MO 64108

DATE SUBMITTED: AUGUST 21, 2015 REVISION DATE 1 REVISION #1

DESIGNED BY DB/PP DRAWN BY PP CHECKED BY DB

THIS DRAWING IS THE PROPERTY OF B+A ARCHITECTURE AND IS NOT TO BE REPRODUCED OR COPIED IN WHOLE OR IN PART. IT IS ONLY TO BE USED FOR THE PROJECT AND SITE SPECIFICALLY IDENTIFIED HEREIN AND IS NOT TO BE USED ON ANY OTHER PROJECT.

SCALES AS STATED HEREON ARE VALID ON THE ORIGINAL DRAWING ONLY. CONTRACTOR SHALL CAREFULLY REVIEW ALL DIMENSIONS AND CONDITIONS SHOWN HEREON AND AT ONCE REPORT TO THE ACCURATE THIS ERROR INCURSISTENCY OF UNISSION

A005



 $\underbrace{3}_{1/8" = 1'\text{-}0"} \text{SOUTH EAST ELEVATION (CORNER)}$

TOP OF PARAPET EL: 1012' - 9" T.O. DECK @ ROOF EL: 1008' - 9" THIRD FLOOR FFE EL: 992' - 9" SECOND FLOOR FFE EL: 977' - 6" BOTTOM OF CANOPY FRAMING EL: 973' - 7"

FIRST FLOOR FFE (SOUTH) EL: 961' - 6"

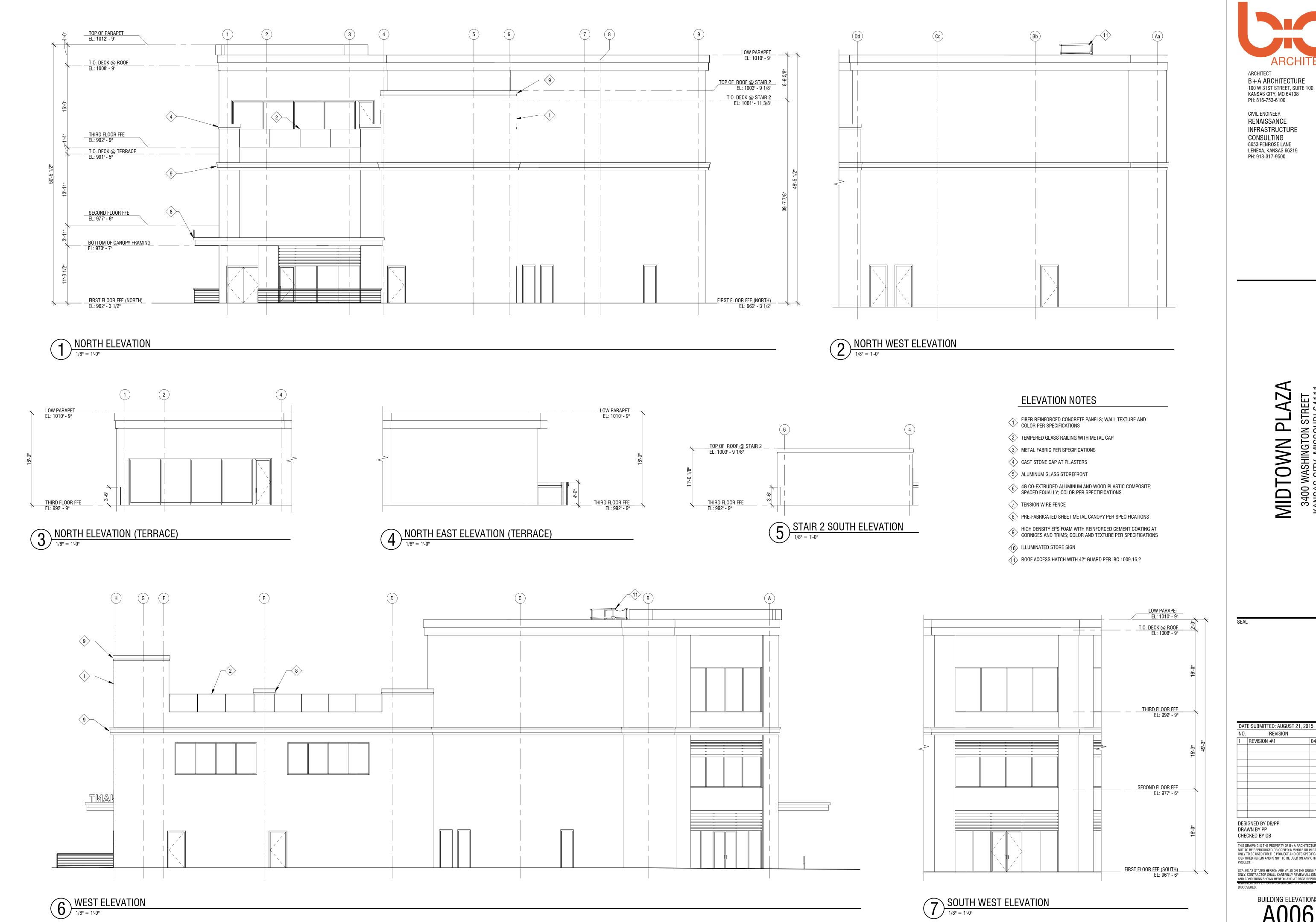
TOP OF ROOF @ STAIR 2 EL: 1003' - 9 1/8" THIRD FLOOR FFE EL: 992' - 9"

TOP OF PARAPET EL: 1012' - 9"

T.O. DECK @ ROOF EL: 1008' - 9"

SECOND FLOOR FFE EL: 977' - 6"

7



MIDTOWN PLAZA
3400 WASHINGTON STREET
KANSAS CITY, MISSOURI 64111

DATE SUBMITTED: AUGUST 21, 2015 REVISION DATE 1 REVISION #1 DESIGNED BY DB/PP DRAWN BY PP CHECKED BY DB THIS DRAWING IS THE PROPERTY OF B+A ARCHITECTURE AND IS NOT TO BE REPRODUCED OR COPIED IN WHOLE OR IN PART. IT IS ONLY TO BE USED FOR THE PROJECT AND SITE SPECIFICALLY IDENTIFIED HEREIN AND IS NOT TO BE USED ON ANY OTHER PROJECT.

SCALES AS STATED HEREON ARE VALID ON THE ORIGINAL DRAWING ONLY. CONTRACTOR SHALL CAREFULLY REVIEW ALL DIMENSIONS AND CONDITIONS SHOWN HEREON AND AT ONCE REPORT TO THE ARCHITECT ANY ERROR INCURSISTENCY OR DIVISION BUILDING ELEVATIONS

ARCHITECT

PH: 816-753-6100

CIVIL ENGINEER
RENAISSANCE
INFRASTRUCTURE

CONSULTING

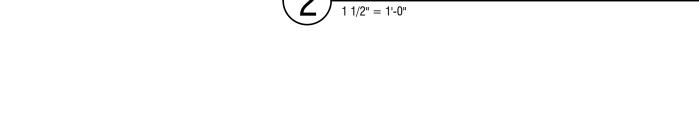
8653 PENROSE LANE

LENEXA, KANSAS 66219 PH: 913-317-9500

B+A ARCHITECTURE

600 BROADWAY BLVD, SUITE 290 KANSAS CITY, MO 64105









DATE ISSUED: AUGUST. 21 , 2015

NO. REVISION DATE

1 REVISION #1 04/22/2022

DESIGNED BY TT, LH DRAWN BY LH CHECKED BY HD,TT

THIS DRAWING IS THE PROPERTY OF B+A ARCHITECTURE AND IS NOT TO BE REPRODUCED OR COPIED IN WHOLE OR IN PART. IT IS ONLY TO BE USED FOR THE PROJECT AND SITE SPECIFICALLY IDENTIFIED HEREIN AND IS NOT TO BE USED ON ANY OTHER PROJECT.

SCALES AS STATED HEREON ARE VALID ON THE ORIGINAL DRAWING ONLY. CONTRACTOR SHALL CAREFULLY REVIEW ALL DIMENSIONS AND CONDITIONS SHOWN HEREON AND AT ONCE REPORT TO THE ARCHITECT ANY ERROR INCONSISTENCY OR OMISSION DISCOVERED.

BUILDING ELEVATIONS A007

WOOD STRUCTURE WITH

BRICK VENEER

B+A ARCHITECTURE
600 BROADWAY BLVD, SUITE 290
KANSAS CITY, MO 64105
PH: 816-753-6100

CIVIL ENGINEER
RENAISSANCE
INFRASTRUCTURE
CONSULTING
8653 PENROSE LANE
LENEXA, KANSAS 66219
PH: 913-317-9500



ENTRANCE FROM WASHINGTON

STREET

WOOD STRUCTURE WITH

BRICK VENEER

WOOD STRUCTURE WITH

DARKER GREY BRICK

VENEER

WOOD STRUCTURE WITH

STUCCO; COLOR-WHITE

WOOD STRUCTURE WITH

DARKER GREY BRICK

VENEER

LOW-HEIGHT

CONCRETE WALL

2ND FLOOR WALK-OUT DECK

WOOD STRUCTURE WITH

DARKER GREY BRICK

VENEER

PREFINISHED SOLID

CONCRETE UNIT

WITH BRICK VENEER

WOOD STRUCTURE WITH

BRICK VENEER

• R00F PARAPET_ EL: 164'-6" R00F

EL: 160'-0"

◆ <u>LEVEL 5</u> EL: 148'-0"

◆ <u>LEVEL 4</u> EL: 136'-0"

◆ <u>LE</u>VE<u>L 3</u> EL: 124'-0"

◆ <u>LEVEL 2</u> EL: 112'-0" ALUMINUM AND GLAZING

HANDRAILS AND RAILINGS

LOW-HEIGHT

CONCRETE WALL

WOOD STRUCTURE WITH

STUCCO; COLOR-WHITE

2ND FLOOR WALK-OUT DECK

WOOD STRUCTURE WITH

STUCCO; COLOR-WHITE



2 ELEVATION - ROOF DECK PODIUM



WEST ELEVATION - PENNSYLVANIA AVE

DATE ISSUED: AUGUST. 21 , 2015

NO. REVISION DATE

1 REVISION #1 04/22/2022

MID 3400 KANSAS

DESIGNED BY TT, LH
DRAWN BY LH
CHECKED BY HD,TT

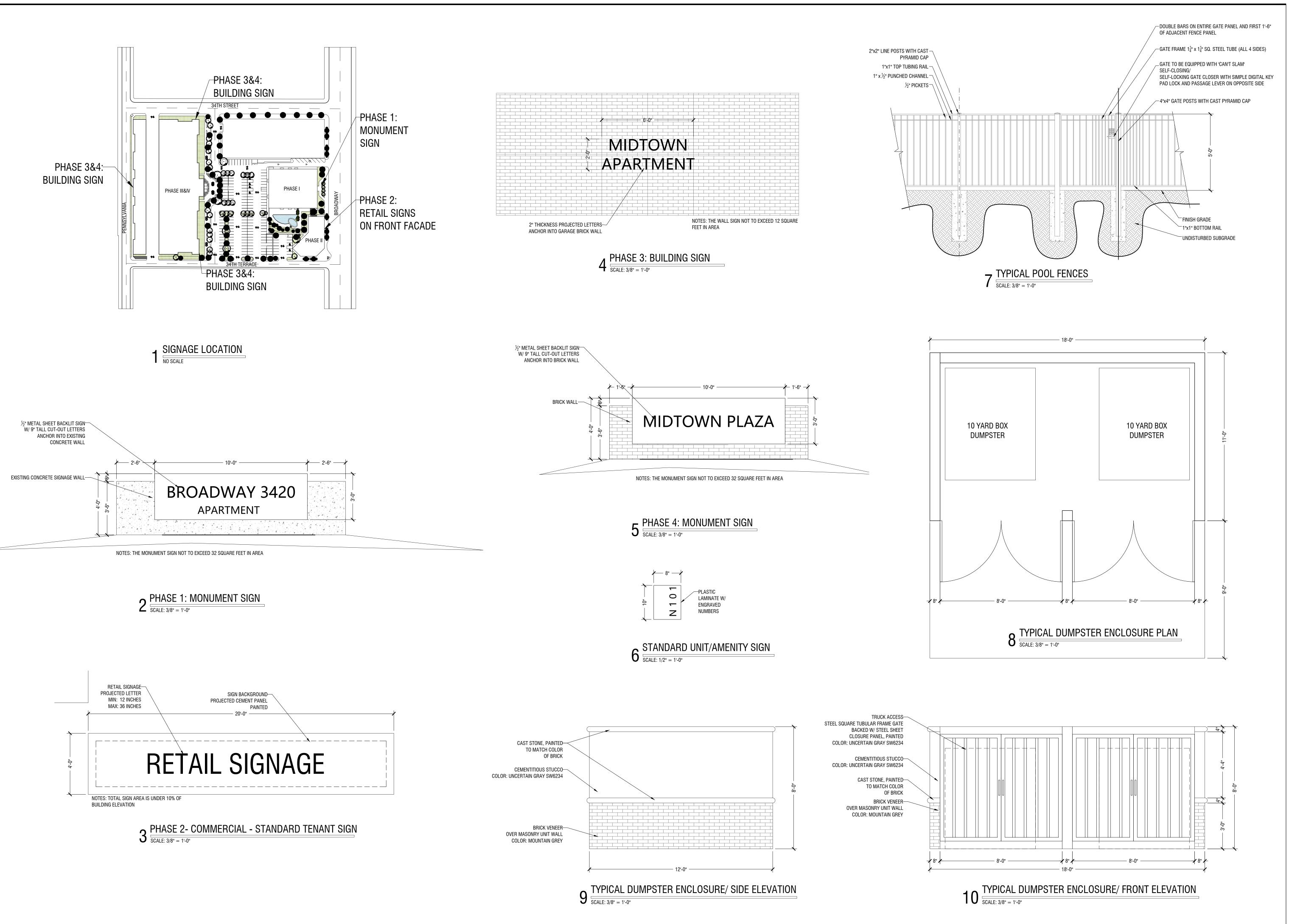
THIS DRAWING IS THE PROPERTY OF B+A ARCHITECTURE AND IS NOT
TO BE REPRODUCED OR COPIED IN WHOLE OR IN PART. IT IS ONLYTO
BE REPERODUCED OR COPIED IN WHOLE OR IN PART. IT IS ONLYTO
BE REPERODUCED OR COPIED IN WHOLE OR IN PART. IT IS ONLYTO
BE REPERODUCED OR COPIED IN WHOLE OR IN PART. IT IS ONLYTO

TO BE REPRODUCED OR COPIED IN WHOLE OR IN PART. IT IS ONLY TO BE USED FOR THE PROJECT AND SITE SPECIFICALLY IDENTIFIED HEREIN AND IS NOT TO BE USED ON ANY OTHER PROJECT.

SCALES AS STATED HEREON ARE VALID ON THE ORIGINAL DRAWING ONLY. CONTRACTOR SHALL CAREFULLY REVIEW ALL DIMENSIONS AND CONDITIONS SHOWN HEREON AND AT ONCE REPORT TO THE ARCHITECT ANY ERROR INCONSISTENCY OR OMISSION DISCOVERED.

BUILDING ELEVATIONS

A008



ARCHITECTURE

ARCHITECT
B+A ARCHITECTURE
600 BROADWAY BLVD, SUITE 290
KANSAS CITY, MO 64105
PH: 816-753-6100

CIVIL ENGINEER
RENAISSANCE
INFRASTRUCTURE
CONSULTING
8653 PENROSE LANE
LENEXA, KANSAS 66219
PH: 913-317-9500

MIDTOWN PLAZA
3400 WASHINGTON STREET

NOT FOR CONSTRUCTION

 ISSUED:
 AUGUST 21, 2015

 NO.
 REVISION
 DATE

 01.
 REVISION #1
 04.22.2022

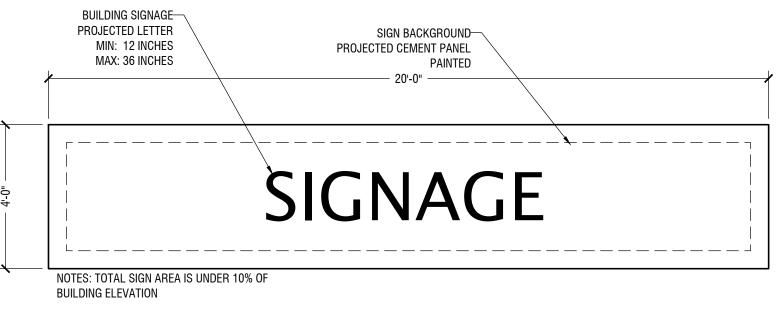
DESIGNED BY HD/TT /LH DRAWN BY LH CHECKED BY HD/TT

THIS DRAWING IS THE PROPERTY OF B+A ARCHITECTURE AND IS NOT TO BE REPRODUCED OR COPIED IN WHOLE OR IN PART. IT IS ONLY TO BE USED FOR THE PROJECT AND SITE SPECIFICALLY IDENTIFIED HEREIN AND IS NOT TO BE USED ON ANY OTHER PROJECT.

SCALES AS STATED HEREON ARE VALID ON THE ORIGINAL DRAWING ONLY. CONTRACTOR SHALL CAREFULLY REVIEW ALL DIMENSIONS AND CONDITIONS SHOWN HEREON AND AT ONCE REPORT TO THE ARCHITECT ANY ERROR INCONSISTENCY OR OMISSION DISCOVERED.

SIGNAGE, FENCE
DUMPSTER ENCLOSURE

SCALE: 3/8" = 1'-0"



3 TYPICAL DUMPSTER ENCLOSURE/ FRONT ELEVATION SCALE: 3/8" = 1'-0"

10 YARD BOX

DUMPSTER

10 YARD BOX

DUMPSTER

SCALE: 3/8" = 1'-0"

TRUCK ACCESS—

BACKED W/ STEEL SHEET CLOSURE PANEL, PAINTED COLOR: UNCERTAIN GRAY SW6234

CEMENTITIOUS STUCCO—

CAST STONE, PAINTED— TO MATCH COLOR OF BRICK BRICK VENEER-

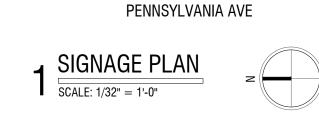
OVER MASONRY UNIT WALL COLOR: MOUNTAIN GREY

COLOR: UNCERTAIN GRAY SW6234

STEEL SQUARE TUBULAR FRAME GATE

TYPICAL DUMPSTER ENCLOSURE PLAN

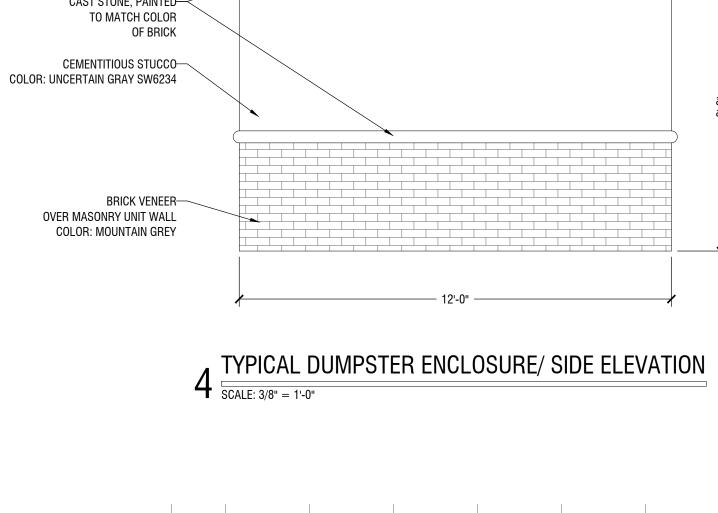
BUILDING SIGNAGE ON PENNSYLVANIA AVE



5 STANDARD UNIT/AMENITY SIGN SCALE: 3/4" = 1'-0" OF BRICK

PLASTIC
LAMINATE W/
ENGRAVED
NUMBERS

CAST STONE, PAINTED— TO MATCH COLOR CEMENTITIOUS STUCCO— COLOR: UNCERTAIN GRAY SW6234 BRICK VENEER—— OVER MASONRY UNIT WALL COLOR: MOUNTAIN GREY



—BUILDING SIGNAGE WASHINGTON STREET SEE ELEVATION LOBBY #2 **@**— LOBBY #1 \bigcirc —BUILDING \$IGNAGE SEE ELEVATION

ARCHITECT B+A ARCHITECTURE 600 BROADWAY BLVD, SUITE 290 KANSAS CITY, MO 64105 PH: 816-753-6100 CIVIL ENGINEER RENAISSANCE INFRASTRUCTURE CONSULTING 8653 PENROSE LANE LENEXA, KANSAS 66219

PH: 913-317-9500

MIDTOWN PLAZA 3400 WASHINGTON STREET KANSAS CITY, MISSOURI 64111

NOT FOR CONSTRUCTION

UED:	AUGUST 21, 2015	
	REVISION	
	REVISION #1	(

NU.	REVISION	DATE
01.	REVISION #1	04.22.2022

DESIGNED BY HD/TT /LH DRAWN BY LH CHECKED BY HD/TT

THIS DRAWING IS THE PROPERTY OF B+A ARCHITECTURE AND IS NOT TO BE REPRODUCED OR COPIED IN WHOLE OR IN PART. IT IS ONLY TO BE USED FOR THE PROJECT AND SITE SPECIFICALLY IDENTIFIED HEREIN AND IS NOT TO BE USED ON ANY OTHER PROJECT. SCALES AS STATED HEREON ARE VALID ON THE ORIGINAL DRAWING ONLY. CONTRACTOR SHALL CAREFULLY REVIEW ALL DIMENSIONS AND CONDITIONS SHOWN HEREON AND AT ONCE REPORT TO THE ARCHITECT ANY ERROR INCONSISTENCY OR OMISSION DISCOVERED.