Ordinance No. 220663 Finance, Governance and Public Safety Committee



KANSAS CITY CONVENTION CENTER

DEFERRED CAPITAL PROJECTS

08.17.2022

- |

FACILITIES MANAGED



Convention Center Complex

- Exhibit Halls A, B, C, D & E
- Conference Center
- Grand Ballroom
- Municipal Auditorium Arena
- Music Hall
- Little Theatre
- Barney Allis Plaza







\$11.8 MILLION

FY 20	18 Capital	<u>Project</u>
\$1	,064,831	Hussy Riser Portable Bleacher System
\$	297,339	B. Hall Network Switch Core
\$	210,725	B. Hall Network Security Cameras
\$	155,000	Bond Funded - Municipal Arena Network Security Cameras
\$	128,000	Arena Basketball Court
\$	73,496	Lobby Furniture
\$	42,319	Arena Basketball Goals
\$	23,986	Municipal Arena Chairs
\$	22,336	Conference Center Chairs
\$	2,018,032	





Y	20	19 Capital	<u>Project</u>
	\$	787,859	Municipal Auditorium Roof Replacement
	\$	299,105	Conference Center Roof Replacement
	\$	257,813	Main Kitchen Dishwasher Replacement
	\$	183,750	Bartle Hall Loews Kitchen Analysis
	\$	110,404	Wireless Network Upgrade Destination Imagination
	\$	92,996	Portable Wheelchair Lifts
	\$	54,210	Music Hall Lycian Spotlights
	\$	9,367	Network Switch Replacement
	\$	8,466	Music Hall Yamaha QL Console





\$1,803,970

FY 2020 Capital \$1,847,636	<u>Project</u> Bond Funded - Loews Kitchen Start-Up Equipment			
\$ 171,250	Bartle Hall Loews Kitchen Analysis			
\$ 142,776	Departmental Radio Communication Equipment			
\$ 80,800	Conference Center Audio Equipment Replacement			
\$ 30,650	Municipal Arena Electronic Basketball Scorer Tables			
\$ 12,430	Snow Removal Attachments for Tractors			
\$2,285,542				

FY 2021 Capital

\$ 5,613,161

\$ 59,994

\$ 17,999

\$ 16,000

\$ 15,247

\$ 5,668,401

Project

Bartle Hall Loews Kitchen – Transferred to General Services

Bartle Hall Security Camera Server

Ten - COVID-19 Backpack Disinfectant Magnetic Sprayers

Bartle Hall Loews Kitchen Analysis

Bartle Hall Security Server & Software









FY 2022 Capital

\$32,709

Project

Bartle Hall Grand Ballroom Security Card Access Reader





\$44.1 MILLION

Conference Center

\$800,000

Project

Restroom Renovation



2100, 2200, Meeting Rooms & Lobbies

\$ 800,000

\$ 320,000

\$ 450,000

\$ 150,000

\$1,500,000

\$3,220,000

2300 Lobby

\$ 150,000

Project

Replace Carpet

Audio Systems Upgrades

Upgrade Lighting To LED

Upgrade Security Camera

Restroom Renovation

Replace Carpet

Exhibit Halls A-E

\$13,000,000

\$ 5,600,000

\$ 3,000,000

\$ 2,500,000

\$ 600,000

\$ 600,000

\$ 1,500,000

\$ 75,000

\$26,875,000

Project

ADA Renovations

Overhaul/Replace Escalators

Overhaul/Replace Airwalls

Five Concession Stand Renovations

Utility Floor Port Improvements (419)

Staging, Risers, Chairs and Table Replacement

Restroom Renovations

Security Camera Upgrades



Music Hall

\$2,500,000

\$ 400,000

\$ 75,000

\$2,945,000

Project

Overhaul/Replace Freight Elevator

Restroom Renovations

Security Camera Upgrades



Little Theatre

\$ 200,000

Project

Restroom Renovations

Municipal Arena

\$600,000

Project

Restroom Renovations



Bartle Hall/Main Aramark Kitchen

\$3,500,000

\$ 450,000

\$ 350,000

\$4,300,000

Project

Renovate Main Kitchen

Improve Fire Suppression System

Replace Walk-In Cooler Appliances

Convention Center Complex

Project

\$4,000,000

\$ 1,000,000

Technology/Exhibitor Network Upgrade

Replace lighting systems/controls/LED


upgrade

\$5,000,000









UNFUNDED DEFERRED MAINTENANCE PROJECTS PHOTOS










08.17.2022

17



MUSIC HALL WOMEN'S RESTROOM ~ 1936



LOBBIES 2100 AND 2200 CARPET ~ 2004



2200 LOBBY EAST SIDE ESCALATOR ~ 1976



EXTERIOR OF BARTLE HALL CENTRAL & 13TH ~ 1976



CONFERENCE CENTER CONTROLS ~ 1994



EXHIBIT HALL B CONCESSION STANDS ~ 1976



UTILITY FLOOR PORTS FOR GAS, ELECTRICITY & WATER ~ 1976




EXHIBIT HALL C ELEVATOR ENTRANCE & EXIT ~ 1976




SOUTH DOCK LOOKING NORTH ~ BUILT IN 1994



SOUTH DOCK LOOKING SOUTH



COMPARED TO NORTH DOCK LOOKING NORTH ~ RENOVATED IN 2008



COMPARED TO NORTH DOCK LOOKING SOUTH

RECENT MAJOR EVENTS

FIFA World Cup Qualifying (2012, 2013)

Concacaf Gold Cup (2011, 2015, 2019, 2021)

U.S. MNT (2011, 2012, 2013, 2016, 2019, 2021)

U.S. WNT (2011, 2014, 2016, 2018, 2021)

MLS All-Star Game (2013)

MLS Cup (2013)

MLB All-Star Game (2012)

MLB World Series (2014 and 2015)

MLB World Series Parade (2015)

U.S. Figure Skating Championships (2017)

U.S. Gymnastics National Championships (2019)

NFL AFC Championship Game (2018, 2019, 2020, 2021)

NFL Super Bowl Championship Parade (2020)

NFL Draft (Future: 2023)

NCAA Championships (Multiple Sports)

World Cup Watch Parties (2010, 2014, 2015, 2018, 2019)

NASCAR (2001-Present)



















CONVENTION CENTER 2022 EVENTS SNAPSHOT

EST. ECONOMIC IMPACT
\$3.2M
\$13M
\$12M
\$16M
\$9.8M
\$4.9M
\$14M
\$5M
\$12.6M
\$9.6M
\$6.7M
\$106.8M

1/2022 - 12/2024:

265 EVENTS

1,103,802 EST. TOTAL ATTENDANCE























Questions?